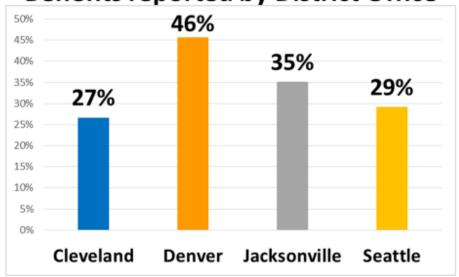
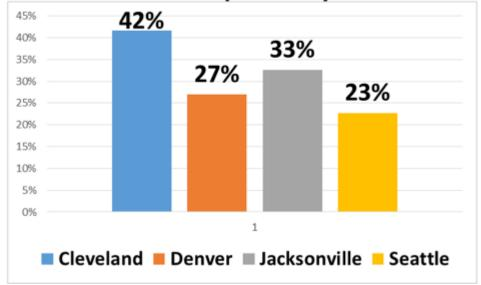
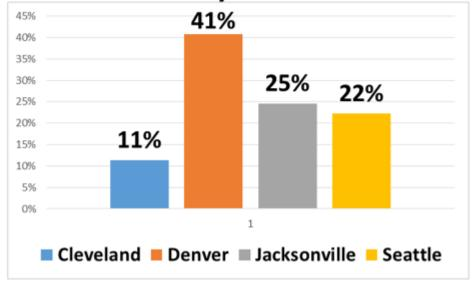
#### Percentage of Problems with Medical Benefits reported by District Office



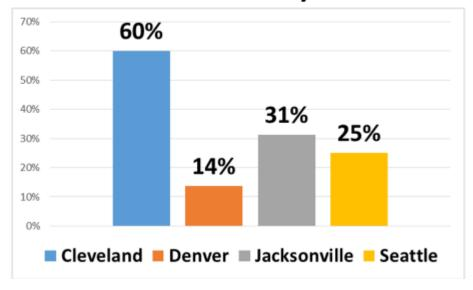
#### Percentage of Satisfactory Resolution to Medical Benefits Problems reported by District Office



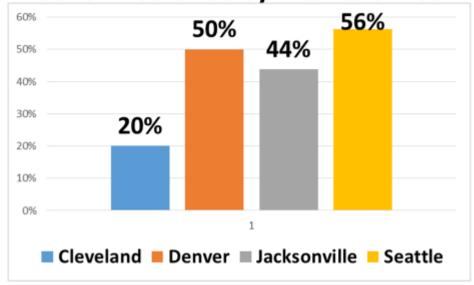
#### Percentage of Doctors reporting Problems to Claimants by District Office



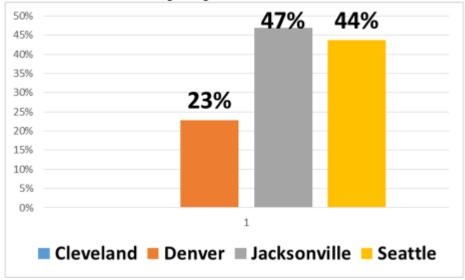
#### Percentage of Doctors reporting Satisfactory Resolution to Problems by District Office



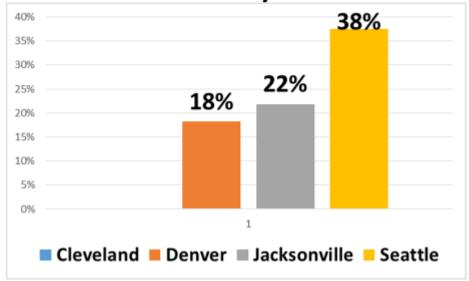
Doctors w/problems asked Claimants to use Other Insurance by District Office



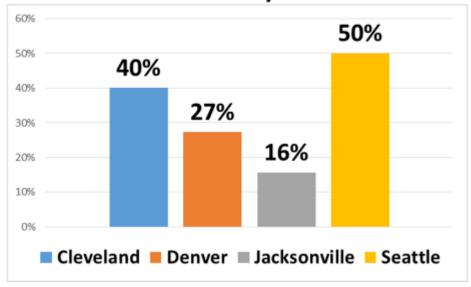
Doctors w/problems asked Claimants to Self-Pay by District Office



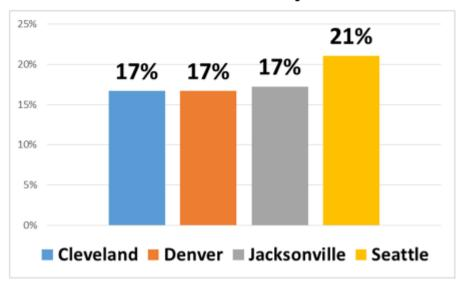
### Doctors w/problems Who Stopped taking EEOICPA Workers by District Office



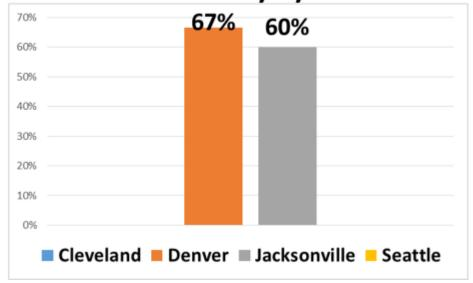
## Doctors w/problems Who are Still working with DOL to Resolve Problems by District Office



# Percentage of Claimants reporting Problems with Home Health Care by District Office



#### Percentage of Home Health Care Problems Resolved Satisfactorily by District Office



When no bar is shown the percentage is zero.